

Mouse CD8 Alpha, His Tag, HEK293

Catalog Number LDG003PMM

Package 5 μg / 20 μg / 100 μg / Customized package

For full product information, images and publications, please visit our website.



Specifications

Species of Origin

Mouse

Affinity Tag

His Tag (C-term)

Purity

>95% as determined by SDS-PAGE analysis.

Activity

Measured by its ability to support the adhesion of Jurkat human acute T cell leukemia cells, with the ED50 ranging from 0.750 to 5 μ g/mL.

Form

Lyophilized

Expression System

HEK293

Storage Buffer

Lyophilized from a 0.2 μm filtered solution of PBS, pH 7.4

Molecular weight

The protein has a calculated MW of 19.69 kDa. The protein migrates as 30-35 kDa under reducing condition (SDS-PAGE analysis).

Endotoxin Level

<0.1 EU per 1 μg of the protein by the LAL method.

Background



Background

CD8, or cluster of differentiation 8, is a glycoprotein found on the surface of cytotoxic T cells, also known as CD8+ T cells. These cells are a vital component of the immune system, responsible for recognizing and destroying cells infected with viruses, bacteria, or cancerous cells. CD8 binds to major histocompatibility complex class I (MHC-I) molecules presenting antigenic peptides, initiating the activation of cytotoxic T cells. The presence of CD8 on the cell surface serves as a marker for these effector T cells, crucial for mounting an effective immune response against pathogens and tumors.

Synonyms

CD8a,T-cell surface glycoprotein Lyt-2

Uniprot ID

P01731

Sequence Note

Met1-Tyr196

Instruction

Reconstitution

It is recommended to reconstitute the lyophilized protein in sterile H_2O to a concentration not less than 0.2 mg/mL and incubate the stock solution for at least 20 min to ensure sufficient redissolved.

Stability & Storage

This product is stable after storage at:

- -20°C for 12 months in lyophilized state from date of receipt.
- -20°C or -80°C for 1 month under sterile conditions after reconstitution.

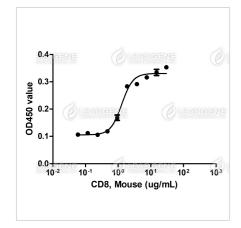
Avoid repeated freeze/thaw cycles.

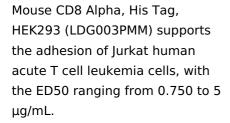
Shipping

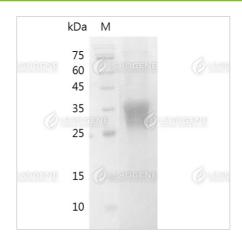
The product is shipped with polar packs. Upon receipt, store it immediately at -20°C or lower for long term storage.



Image







SDS-PAGE analysis of recombinant mouse CD8 alpha.

Disclaimer: For Research Use or Further Manufacturing Only.