

Anti-SARS-CoV-2 NP Antibody [Clone 109- 5]

 Catalog Number
 LDG0084YA

 Package
 100 μg / Customized package

For full product information, images and publications, please visit our website.



Overview

Description

Mouse anti-SARS-CoV & CoV-2 NP mAb recognize SARS Coronavirus Nucleocapsid protein (NP). Coronavirus NP localize to the cytoplasm and the nucleolus in both Virus-like particle (VLP) infected primary cells and in cells transfected with NP plasmid. NP has abundant expression in coronavirus and is a highly immunogenic phosphoprotein. NP is also conserved in sequence. Due to these characteristics above, the NP is an ideal marker for diagnosis.

Product Note

Recommended dilution factor:

ELISA: 1:5000-20000 WB:1: 1000-5000 IFA:1: 500-1000

Note: Working dilution for specific application should be determined by the investigator to obtain the best conditions.

Host Clonality Mouse Monoclonal Isotype Clone Name IgG1 clone 109-5

Tainan Headquarter

Innovation & Research Center

CLD Center



Immunogen

Nucleocapsid protein (NP)

Application

ELISA, WB, IFA

Concentration

1 mg/mL

Specificity

Nucleocapsid protein

Reactivity

SARS-CoV & CoV-2

Conjugation

Unconjugated

Storage Buffer

Phosphate Buffered Saline containing 0.03% ProClin 300, pH 7.4.

Form

Liquid

Instruction

Shipping

The product is shipped with polar packs. Upon receipt, store it immediately at -20°C or lower for long term storage.

Stability & Storage

This product is stable after storage at:

- 2-8°C for 2 weeks under sterile conditions from date of receipt.
- -20°C or -80°C for 12 months under sterile conditions from date of receipt.

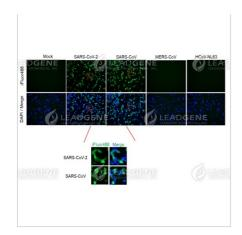
Avoid repeated freeze/thaw cycles.

Suggestion: Divide antibody into several vials.

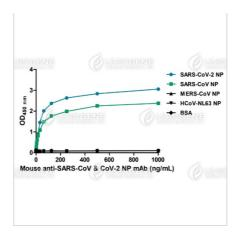
Keep only vials for usage at 2-8°C.

Image

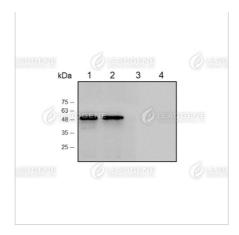




Immunofluorescence analysis of Mouse anti-SARS-CoV & CoV-2 NP mAb, clone 109-5 (1:500)



ELISA titration of Mouse anti-SARS-CoV & CoV-2 NP mAb, clone 109-5



Western blotting analysis of Mouse anti-SARS-CoV & CoV-2 NP mAb, clone 109-5 (1:1000)

Lane 1 : SARS-CoV-2 NP Lane 2 : SARS-CoV NP Lane 3 : MERS-CoV NP Lane 4 : HCOV-NL63 NP

Disclaimer: For Research Use or Further Manufacturing Only.