

LeadGMP[®] Human IL-21 Protein, His Tag, E. coli

Catalog Number LDG011PHE-GMP

Package

100 μg / 1 mg / Customized package

For full product information, images and publications, please visit our website.



Specifications

Species of Origin	Expression system	
Human	Escherichia coli	
Affinity Tag	Buffer	
His Tag (C-term)	Lyophilized from a 0.2 μm filtered solution of PBS, pH 8.0.	
Purity	Molecular weight	
>97% as determined by SDS-PAGE analysis.	The protein has a calculated MW of 16.2 kDa. The protein migrates as 15-19 kDa under reducing condition (SDS-PAGE analysis).	
Activity	Endotoxin level	
Measure by its ability to enhance IFN gamma secretion in NK-92 cells. The ED $_{50}$ for this effect is <10 ng/mL.	<0.05 EU per 1 μg of the protein by the LAL method.	
Mycoplasma	Form	
Not detected	Lyophilized	

Background

Tainan Headquarter

☑ bd@leadgene.com.tw

Innovation & Research Center

CLD Center

& +886-6-2536677

® +886-2-27065528

& +8<u>86-6-2536677</u>



Background

Interleukin-21 (IL-21) belongs to the IL-15/IL-21 family, which exerts pleiotropic immune regulations. IL-21 produced primarily by natural killer T (NKT) cells, T follicular helper (TFH) cells and TH17 cells. As a pleiotropic cytokine, IL-21 has been shown to regulate both innate and humoral immunity. It has potent inhibitory activity towards the activation and maturation of granulocyte-macrophage colony-stimulating factor (GM-CSF)-induced dendritic cells (DCs). In B cells, IL-21 has a major role in the development of immunoglobulin responses. In T cells, it is required to facilitate the functional differentiation of several CD4+ T cell subsets. In addition, the ability of IL-21 to enhance the cytotoxic activity of both CD8+ T cells and NK cells makes it as a potential antitumor agent.

Synonyms

Interleukin-21, Za11

Uniprot ID

Q9HBE4

Instruction

Reconstitution

It is recommended to reconstitute the lyophilized protein in sterile H_2O to a concentration not less than 0.5 mg/mL and incubate the stock solution for at least 20 min to ensure sufficient re-dissolved.

Shipping

Sequence Note

Gln32-Ser162

The product is shipped with polar packs. Upon receipt, store it immediately at -20°C or lower for long term storage.

Tainan Headquarter

Innovation & Research Center

CLD Center

& +88<u>6-6-2536677</u>

& +886-2<u>-27065528</u>

& +886-6-25<u>36677</u>

☑ bd@leadgene.com.tw



Stability & Storage

This product is stable after storage at:

- -20°C for 12 months in lyophilized state from date of receipt.
- -20°C or -80°C for 1 month under sterile conditions after reconstitution.

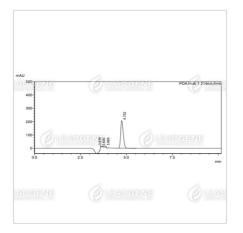
Avoid repeated freeze/thaw cycles.

Manufacturing specifications

LeadGMP® recombinant proteins are manufactured in ISO 13485:2016 and GMP certified facility. The processes include:

- Animal-free reagent and laboratory
- Manufactured and tested under GMP guideline
- Testing and traceability of raw material
- Records of the maintenance and equipment calibration
- Personnel training records
- Batch-to-batch consistency
- Documentation of QA control and process changes
- Manufactured and tested under an ISO 13485:2016 certified quality management system
- Stability monitor of product shelf-life

Image

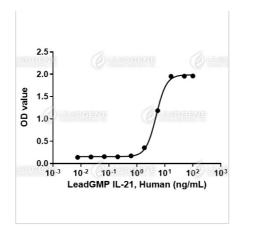


The purity of LeadGMP® Human IL-21 Protein is greater than 95% as determined by RP-HPLC.


Tainan Headquarter	Innovation & Research Center	CLD Center
& +886-6-2536677	🗞 +886-2-27065528	® +886-6-2536677
M hd⊚leadgene com tw		



Datasheet



LeadGMP® Human IL-21 Protein, His Tag, E. coli (LDG011PHE-GMP) enhances IFN gamma secretion in NK-92 cells, with the ED50 <10 ng/mL



SDS-PAGE analysis of LeadGMP® IL-21, Human

Disclaimer : For Research Use or Further Manufacturing Only.

Tainan Headquarter

Innovation & Research Center

CLD Center

® +886-6-2536677

& +886-2-27065528

& +886-6-2536677

☑ bd@leadgene.com.tw