

Human IL-5, His Tag, CHO

Catalog Number LDG074PHM

Package 5 μg / 20 μg / 100 μg / Customized package

For full product information, images and publications, please visit our website.



Specifications

Species of Origin

Human

Affinity Tag

His Tag (N-term)

Purity

>95% as determined by SDS-PAGE analysis.

Endotoxin level

<0.1 EU per 1 μg of the protein by the LAL method.

Form

Lyophilized

Expression system

CHO

Buffer

Lyophilized from a 0.2 μm filtered solution of PBS, pH 7.4.

Molecular weight

The protein has a calculated MW of 13.97 kDa. The protein migrates as 12-22 kDa under reducing condition (SDS-PAGE analysis).

Mycoplasma

Not detected.

Background



Background

Interleukin-5 (IL-5) is a cytokine that plays a central role in the growth, differentiation, and activation of eosinophils. It is crucial in the pathogenesis of allergic diseases such as asthma and is a target for therapeutic interventions.

Uniprot ID

P05113

Synonyms

Interleukin-5, B-cell differentiation factor I, Eosinophil differentiation factor, T-cell replacing factor, TRF

Sequence Note

Met1-Ser134

Instruction

Reconstitution

It is recommended to reconstitute the lyophilized protein in sterile H_2O to a concentration not less than 200 μ g/mL and incubate the stock solution for at least 20 min to ensure sufficient redissolved.

Stability & Storage

This product is stable after storage at:

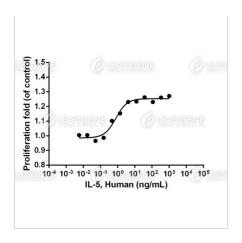
- -20°C for 12 months in lyophilized state from date of receipt.
- -20°C or -80°C for 1 month under sterile conditions after reconstitution.

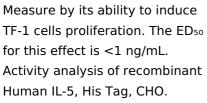
Avoid repeated freeze/thaw cycles.

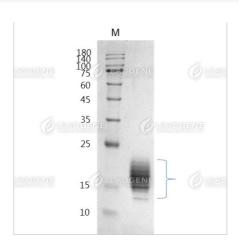
Shipping

The product is shipped with polar packs. Upon receipt, store it immediately at -20°C or lower for long term storage.

Image







SDS-PAGE analysis of recombinant human IL-5.

Disclaimer: For Research Use or Further Manufacturing Only.